Students First Blue Mountain

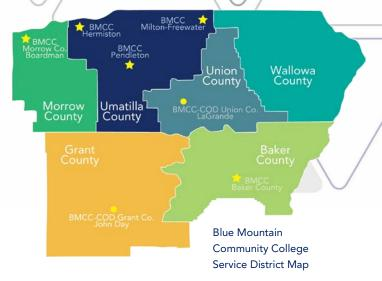
BMCC at a Glance

As of August 1, 2017 BMCC Office of Institutional Effectiveness

Annual Enrollment 2	016-17	
Total Full Time Equivalency (FTE) Reimbursable FTE Total headcount Credit headcount (duplicated: credit and non-credit does not equal total head Distance education headcount (unduplicated: # students taking at least one DE class) Enrollment at BMCC Centers (duplicated: # students taking at least one class at center) Pendleton Hermiston Milton Freewater Baker City	count)	2,043.83 2,038.42 7,354 3,964 3,930 1,621 3,977 1,737 441 580
Boardman	00477	749
Demographics (of all stude	nts) 2016- 1	17
Gender (does not include unknown/unreported)	2 0 4 2	54 0000
Men Women	3,812 3,501	51.80% 47.57%
Age (does not include unknown/unreported)	5,501	47.5770
Less than 18 18-24 25-35 36-61 62+	1,388 1,808 1,587 2,000 334	19.50% 25.40% 22.30% 28.10% 4.69%
Average age		31
Veterans (self-reported) Ethnicity (self-reported)	307	4.2%
White (non-Hispanic)		56.30%
Hispanic/Latino American Indian/Alaska Native		26.72% 2.31%



BMCC awarded 568 degrees and certificates in 2016-2017!



Enrollment (Headcount) by Location

Native Hawaiian/Pacific Islander

Black/African American

Unknown/unreported

Asian

Multi-racial



1.44%

0.63%

0.34%

2.21%

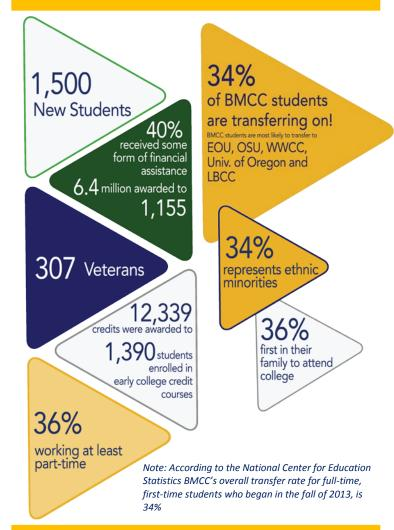
10.6%

Tuition 2017-18

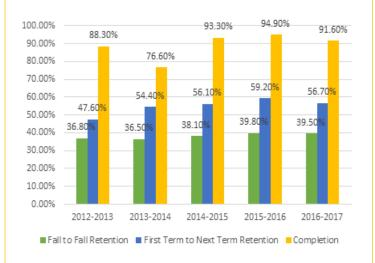
This document is available in alternate formats by calling the BMCC Student Disability Services office at 541-278-5965.

Student Success

College Funding



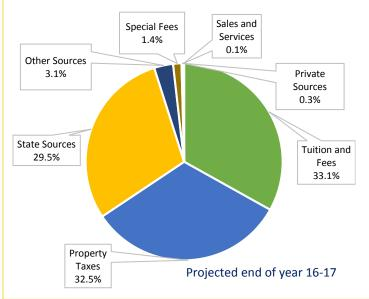
Retention and Completion Rates for All Full-Time, Credit Students



Note: According to the National Center for Education Statistics, BMCC's overall completion rate for full-time, first-time students beginning in the fall of 2013 and graduating within 150% of the expected time to complete their program is 23%.

Please contact the BMCC Office of Institutional Effectiveness at 541-278-5856 if you have questions.

Blue Mountain Community College is an Equal Opportunity Educator and Employer. For a full EEO disclosure statement visitwww.bluecc.edu/EEO.



College Direction

Board of Education

Chris Brown, Chair	
Robert Savage	
Heidi Van Kirk	
Kim Puzey	
Vacant	
Dr. Anthony Turner	
Susan Plass	

Zone 1 (term expires 2019) Zone 2 (term expires 2017) Zone 3 (term expires 2017) Zone 4 (term expires 2017) Zone 5 Zone 6 (term expires 2017) Zone 7 (term expires 2019)

Administration

Cam Preus – President Mary Jeanne Kuhar – VP, Instruction Diane Drebin – VP, Student Affairs Casey White-Zollman – VP, Public Relations Tammie Parker – VP, Administrative Services

<u>Vision</u>

Blue Mountain Community College will be a recognized educational leader in achieving student success, completion, and advancement.

Mission

Blue Mountain Community College provides responsive and high quality innovative educational programs and services that promote personal and professional growth to strengthen our communities.

Core Themes

- Access to quality programs and services
- Opportunities for students to complete, transfer, and advance
- Encouragement and support for a culture of learning
- Responsiveness to community needs

2015-2020 Strategic Goals (revised as of 08/01/2017)

- 1) BMCC is committed to providing a "Students First" Learning Environment
- 2) Relevant and dynamic BMCC curriculum
- 3) Appropriate technology with robust and sustainable infrastructure
- 4) Continuous improvement based on evidence at BMCC